CARES Technical Approval Report TA1-A 5050



Issue 5

Ancon

Ancon
Bartec Plus Type A Standard
and Type C Positional Couplers

Assessment of the Ancon Bartec Plus
Type A Standard and
Type C Positional Coupler
Product and Quality System for Production



Product

Ancon Bartec Plus
Type A Standard and
Type C Positional Coupler
for reinforcing steel

Product approval held by:

Ancon Ltd, President Way President Park Sheffield S4 7UR

Tel: +44 (0) 114 275 5224 Fax: +44 (0) 114 276 8543

Email: info@ancon.co.uk Web: www.ancon.co.uk

1 Product Summary

Ancon Bartec Plus Type A Standard Couplers in the size range 12mm - 40mm and Type C Positional Couplers in the size range 12mm - 40mm are for the mechanical connection of deformed high yield carbon steel bars for the reinforcement of concrete complying with the requirements of BS4449 Grade B500B & B500C.

1.1 Scope of Application

Ancon Bartec Plus Type A Standard Couplers in the size range 12mm - 40mm and Type C Positional Couplers in the size range 12mm - 40mm - have been evaluated for use as follows:

- a) TA1-B: Eurocode 2 and BS 8110 for static applications in tension only with BS4449 Grade B500B & B500C reinforcement.
- b) TA1-A: Class D fatigue requirements with BS4449 Grade B500B & B500C reinforcement.

1.2 Design Considerations

BS 8110 Clause 3.12.8.9 Laps and Joints states "Connections transferring stress may be lapped, welded or joined with mechanical devices. They should be placed, if possible, away from points of high stress and should preferably be staggered". However, BS 8110 Clause 3.12.8.16.2 Bars in tension states "The only acceptable form of full-strength butt joint for a bar in tension comprises a mechanical coupler" satisfying specified slip and tensile strength criteria.



Eurocode 2, Clause 8.7 Laps and mechanical couplers 8.7.1 General (1)P "Forces are transmitted from one bar to another by:

- lapping of bars, with or without bends or hooks;
- welding;
- mechanical devices assuring load transfer in tension-compression or in compression only."

Clause 8.8 Additional rules for large diameter bars goes on to state that "Splitting forces are higher and dowel action is greater with the use of large diameter bars. Such bars should be anchored with mechanical devices."

The specified cover for fire resistance and durability should be provided to the coupler sleeve. All couplers have been designed with controlled mechanical properties to be compatible with reinforcing bars complying with reinforcement of the relevant Grade in accordance with BS4449.

1.3 Conclusion

It is the opinion of CARES that Ancon Bartec Plus Type A Standard Couplers and Type C Positional Couplers are satisfactory for use within the limits stated in paragraph 1.1 when applied and used in accordance with the manufacturer's instructions and the requirements of this certificate.

L. Brankley

Chief Executive Officer

January 2019



2 Technical Specification

2.1 General

The function of Ancon Bartec Plus Type A Standard and Type C Positional Couplers is to connect deformed steel reinforcing bars complying with BS 4449 Grade B500B & B500C and thereby create structural continuity of the reinforcing system.


Bartec Plus couplers offer a full strength connection together with enhanced fatigue resistance. Each end of the bar to be joined is cut square and enlarged using a cold forging process. A special thread form is then rolled onto the enlarged bar end. The thread form is such that the cross sectional area of the bar ends is not reduced, thus ensuring the strength of the connection matches or exceeds that of the parent bars.

Each thread rolled bar end is proof loaded to a force equal to the characteristic yield strength of the rebar.

2.2 Bartec Type A Standard Couplers

The Ancon Bartec Plus parallel thread couplers are an internally threaded steel sleeve. A special parallel thread form is cold rolled onto the ends of the bars being connected. The Type A standard coupler is suitable for applications where the continuation bar can be rotated.

Bartec Type A Standard Couplers



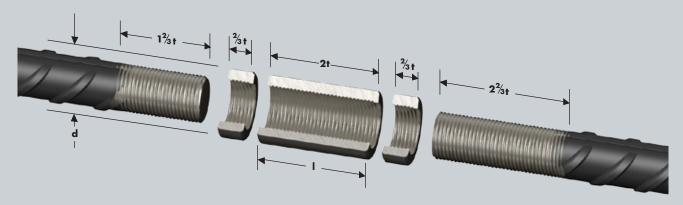
Bar Diameter (mm)	12	16	20	25	32	40
External diameter, d	20.6	26.5	32	40	50	67.5
Coupler length, I	28	40	48	60	72	90
Thread length, t	14	20	24	30	36	45
Thread size	M14	M20	M24	M30	M36	M45
Thread pitch	2.0	2.5	3.0	3.5	4.0	4.5
Rebar grade	B500B/B500C	B500B/B500C	B500B/B500C	B500B/B500C	B500B/B500C	B500B/B500C
Tension only	1	√	√	√	√	√

Table 1

2.3 Bartec Type C Positional Couplers

The Ancon Bartec Plus parallel thread couplers are an internally threaded steel sleeve. A special parallel thread form is cold rolled onto the ends of the bars being connected. The Type C coupler is suitable for applications where the continuation bar cannot be rotated.

Bartec Type C Positional Couplers



Bar Diameter (mm)	12	16	20	25	32	40
External diameter, d	20.6	26.5	32	40	50	67.5
Coupler length, I	28	40	48	60	72	90
Thread length. t	14	20	24	30	36	45
Thread size	M14	M20	M24	M30	M36	M45
Thread pitch	2.0	2.5	3.0	3.5	4.0	4.5
Locknut length	12	13	16	20	24	30
Rebar grade	B500B/B500C	B500B/B500C	B500B/B500C	B500B/B500C	B500B/B500C	B500C/B500B
Tension only	✓	1	1	√	√	1

Table 2



3 Product Performance and Characteristics

Full destructive tests have been carried out to demonstrate compliance with the performance requirements defined in CARES Appendix TA1-A when used with reinforcing steel BS4449 grade B500B & B500C.

CARES APPENDIX TA1-A requirements


- Permanent deformation is less than 0.10mm after loading to $0.65f_y$ in tension with BS4449 grade B500B & B500C reinforcement.
- 99% characteristic tensile strength is greater than 540MPa with B500B or 575MPa with B500C reinforcement.
- D Class Fatigue requirements.




Figure 1
Bartec testing rig

4 Installation


4.1 Bartec Plus Type A Standard Couplers



Run the coupler to the end of the thread on the fixed bar.



Remove the thread protector from the end of the coupler. Position and rotate the continuation bar such that the thread fully engages within the coupler.



Tighten the joint using a wrench on the continuation bar.



4.2 Bartec Type C Plus Positional Couplers




Run the locknut onto the fixed bar.



Run the second locknut followed by the coupler to the end of the thread on the continuation bar.



Position the continuation bar with the coupler against the end of the fixed bar.



Run the coupler from the continuation bar onto the fixed bar and use a wrench to lock tight against the locknut.



Rotate the locknut along the continuation bar to abut the coupler.



Tighten the locknut with a wrench to complete the installation of the type C coupler.

5 Safety Considerations

Ancon Bartec Plus couplers are generally supplied in robust cardboard cartons. Containers weighing up to 25kg may be handled with care. Heavier cases require the use of mechanical handling equipment. Protective gloves should be worn when installing the couplers.

6 Product Testing and Evaluation

Ancon Bartec Plus Type A Standard and Type C Positional Couplers have been tested to satisfy the requirements of CARES Appendix TA1-A for Couplers with reinforcing bars to BS4449 Grade B500B & B500C. The testing comprised the following elements:

- Tensile Strength
- Permanent deformation in tension
- Resistance to fatigue

7 Quality Assurance

Ancon Bartec Plus Type A Standard and Type C Positional Couplers are produced under an EN ISO 9001 quality management system certified by CARES. The quality management system scheme monitors the production of the couplers and ensures that materials and geometry remain within the limits of this technical approval.

The products are also subject to a programme of periodic testing.

8 Building Regulations

8.1 The Building Regulations (England and Wales)

Structure, Approved Document A

Ancon Bartec Plus Type A Standard and Type C Positional Couplers, when used in EC2 based designs using the data contained within this technical approval, satisfy the relevant requirements of The Building Regulations (England and Wales), Approved Document A.

Materials and Workmanship, Approved Document

This technical approval gives assurance that the Ancon Bartec Plus Type A Standard and Type C Positional Couplers comply with the material requirements of EC2.

8.2 The Building Regulations (Northern Ireland)

Materials and Workmanship

This technical approval gives assurance that Ancon Bartec Plus Type A Standard and Type C Positional Couplers comply with the material requirements of EC2 by virtue of regulation 23, Deemed to satisfy provisions regarding the fitness of materials and workmanship.

8.3 The Building Standards (Scotland)

Fitness of Materials

This technical approval gives assurance that Ancon Bartec Plus Type A Standard and Type C Positional Couplers comply with the material requirements of EC2 by virtue of *Clause 0.8*.

Structure

Ancon Bartec Plus Type A Standard and Type C Positional Couplers, when used in EC2 based designs using the data contained within this technical approval, satisfy the requirements of *The Building Standards* (Scotland) clause 1.



9 References

- BS 4449: 2005: Steel for the reinforcement of concrete Weldable reinforcing steel Bar, coil and decoiled product - Specification.
- BS8110: Part 1: 1997 (Amended 2007): Structural Use of Concrete, Code of Practice for Design and Construction.
- BS EN 1992-1-1: 2004 Eurocode 2 Design of concrete structures General rules for buildings.
- BS EN ISO 9001: Quality management systems Requirements.
- TA1-A; Quality and Operations Schedule for the Technical Approval of Couplers for Reinforcing Steel for use in Structures and Structural elements Designed in accordance with the Fatigue Requirements of Structural Eurocodes.

10 Conditions

- The quality of the materials and method of manufacture have been examined by CARES and found to be satisfactory. This Technical Approval will remain valid provided that:
 - a) The product design and specification are unchanged.
 - b) The materials, method of manufacture and location are unchanged.
 - The manufacturer complies with CARES regulations for Technical Approvals.
 - d) The manufacturer holds a valid CARES Certificate of Product Assessment.
 - e) The product is installed and used as described in this report.
- CARES make no representation as to the presence or absence of patent rights subsisting in the product and/or the legal right of Ancon to market the product.
- 3. Any references to standards, codes or legislation are those which are in force at the date of this certificate.
- 4. Any recommendations relating to the safe use of this product are the minimum standards required when the product is used. These requirements do not purport to satisfy the requirements of the Health and Safety at Work etc Act 1974 or any other relevant safety legislation.
- 5. CARES does not accept any responsibility for any loss or injury arising as a direct or indirect result of the use of this product.
- This Technical Approval Report should be read in conjunction with CARES Certificate of Product Assessment No 5050. Confirmation that this technical approval is current can be obtained from UK CARES.







UK CARES

Pembroke House 21 Pembroke Road Sevenoaks Kent TN13 1XR

Phone: +44(0)1732 450000 Fax: +44(0)1732 455917 E-mail: general@ukcares.com URL: www.ukcares.com

Independent Product Assessments for the Construction Industry