

Stainless Steel Sections & Flooring

for the Engineering Industry



Stainless Steel Sections & Flooring

COMPANY OVERVIEW

Ancon designs and manufactures high integrity steel components for a wide range of industries. Primarily, products are manufactured from stainless steel and Ancon

is a member of the British
Stainless Steel Association.
Ancon employs 350 people,
has three sites in the UK and
nine overseas offices located in
Mainland Europe, Middle East
and Australia. Visit www.ancon.co.uk for more



information.

ISO 9001: 2008 FM12226

ISO 14001: 2004 EMS 505377



OHSAS 18001: 2007 OHS 548992

2

4

2-3



CONTENTS

Austenitic Stainless Steel
Cold Formed Sections
Fabricated Sections
Staigrid Open Grid Flooring

AUSTENITIC STAINLESS STEEL

Austenitic Stainless Steels are high in chromium and therefore offer excellent resistance to corrosion. They are ductile and strong, and can be readily formed and welded.

Ancon holds considerable stocks of standard grade Austenitic stainless steel in order to meet urgent delivery deadlines.

Grade 1.4301 (304) is the most commonly used and is suitable for a broad range of applications. Grade 1.4401 (316) is recommended for highly corrosive environments such as marine locations.

Material can be supplied fully certificated if required.







Section Forming

COLD FORMED SECTIONS

Ancon manufactures a diverse range of stainless steel cold formed sections using the latest high capacity computer controlled machinery.



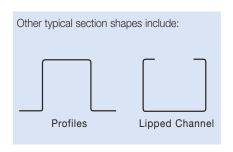


Punching

Computer controlled press brakes, which are among the most advanced in the industry, enable the company to produce a wide range of section shapes up to 5m in length and from 2mm to 20mm in thickness.

Typical Section Properties

As an aid to the selection of appropriate cold formed sections the following page shows a small sample of section properties. A full list of properties is available from Ancon on request.



Ancillary Operations

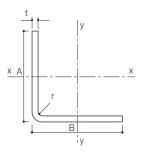
Sections can be offered with a range of ancillary operations including laser profiling, welded stiffeners, punched holes or slots and curves.

Products can be supplied with a specific surface finish to suit the requirements of the

application. Services available include electro-polishing and bead blasting.

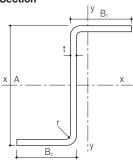


Angle Section



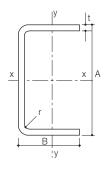
Angle Size A x B	Thickness t	Radius r	Moment of Inertia I (cm ⁴)		Section Modulus Z (cm³)		Weight	
mm	mm	mm	XX	уу	XX	уу	kg/m	
25 x 25	3	3	0.79	0.79	0.46	0.46	1.07	
50 x 50	3	3	1.42	1.42	0.67	0.67	1.31	
130 x 120	5	8	208.03	171.27	22.21	19.29	9.50	
100 x 120	6	16	117.69	183.12	15.90	21.89	9.76	
150 x 140	6	16	380.64	322.12	35.33	31.31	13.08	
140 x 120	8	15	389.54	267.49	39.75	30.28	15.41	
190 x 200	8	15	1075.07	1217.56	76.97	84.22	23.63	
110 x 100	10	21	223.70	177.20	29.59	25.00	14.92	
140 x 130	10	21	484.83	404.66	49.36	43.30	19.66	
140 x 200	10	21	559.31	1334.58	52.62	98.68	25.19	
180 x 180	10	21	1092.62	1092.62	84.25	84.25	26.77	
120 x 110	12	20	346.68	279.90	42.07	36.03	19.61	
170 x 140	12	20	1005.93	625.14	85.98	60.94	27.19	
130 x 100	15	20	502.51	262.08	58.84	36.77	24.08	
150 x 130	15	20	835.59	586.74	81.71	63.27	30.00	

Zed Section



Zed Size A x B ₁ x B ₂	Thickness t	Radius r		nt of Inertia (cm⁴)	0		Weight
mm	mm	mm	ХX	уу	XX	уу	kg/m
50 x 25 x 25	3	3	9.73	10.90	3.89	3.47	2.14
140 x 70 x 35	4	4	251.28	123.46	31.31	17.50	7.33
70 x 35 x 35	5	4	42.83	48.04	12.24	11.08	4.91
110 x 50 x 50	6	8	153.15	163.11	30.63	26.17	8.46
160 x 80 x 40	8	8	674.19	289.95	73.30	37.84	16.03
200 x 100 x 100	10	15	2125.48	2302.29	212.55	181.97	28.66
150 x 75 x 75	12	15	943.93	948.66	125.86	105.16	24.46
190 x 95 x 95	15	10	2078.96	2216.59	218.84	187.89	32.04

Equal Channel Section

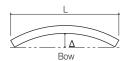


Channel Size A x B	Thickness t	Radius r	Moment of		Section Modulus Z (cm³)		Weight	
mm	mm	mm	ХX	уу	XX	yy max	yy min	kg/m
50 x 25	3	3	9.70	1.56	3.88	2.04	0.90	2.14
100 x 50	4	4	113.00	18.06	22.60	12.58	5.07	5.90
160 x 80	5	4	603.40	95.76	75.42	43.04	16.58	12.02
110 x 55	6	8	208.39	33.67	37.89	20.16	8.79	9.41
80 x 40	8	8	87.34	14.17	21.83	10.23	5.42	8.45
200 x 100	10	15	2118.70	342.27	211.87	113.98	48.92	28.66
150 x 75	12	15	935.18	151.80	124.69	61.47	30.18	24.46
190 x 95	15	20	2372.83	385.13	249.77	123.11	60.44	38.68

Note: Properties listed vary from those for rolled sections due to cold forming and the effect of the formed radius.

Tolerances

Unless otherwise agreed the tolerances applicable to cold formed sections are as below:



Element		Tolerance
Overall length (up to and including 4000mm)	L	±5mm
Leg Length - Angle	A/B	±3mm
Leg Length - Channel/Zed	А	±5mm
	В	±3mm
Thickness	t	±7.5%
Included Angle	Ø	±2°
Hole or Slot Centres	С	±5mm
Bow, on both axis	Δ	±3mm per metre length

Notes: 1 The manufacturing tolerances set out in the table will meet most applications. Should closer tolerances be required, please provide a drawing indicating your requirements. 2 The tolerances are not applicable to curved members.

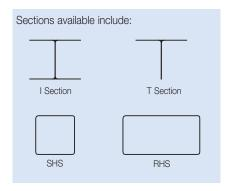


Stainless Steel Sections & Flooring

FABRICATED SECTIONS

In addition to cold formed sections, Ancon produces stainless steel fabricated sections.

Ancon's fabrication personnel are routinely coded to BS4872 and in addition are regularly approved to BS EN 287 to weld to the procedures specific to BS EN 288.



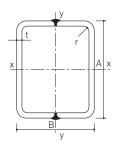
Typical Fabricated Section Properties

As an aid to the selection of appropriate fabricated sections the following is a small sample of section properties. A full list of properties is available from Ancon on request.



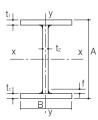


Fabricated Hollow Section



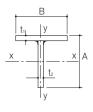
Box Section Size A x B	Thickness t	Radius r	Moment of Inertia I (cm ⁴)		Section Modulus Z (cm³)		Weight
mm	mm	mm	XX	уу	xx	уу	kg/m
70 x 50	4	4	54.44	32.01	15.56	12.80	6.75
130 x 130	5	4	628.43	628.43	96.68	96.68	19.31
150 x 100	6	8	821.26	437.42	109.50	87.48	21.67
110 x 80	8	8	394.26	236.88	71.68	59.22	20.69
170 x 150	10	15	2232.86	1837.29	262.69	244.97	44.69
150 x 130	12	15	1641.79	1307.74	218.91	201.19	45.12
200 x 200	15	20	5650.88	5650.88	565.09	565.09	82.09

Fabricated I Section



I Section Size B x A	Size of Fillet	Thick	ness t2	Moment of Inertia (cm ⁴)	Section Modulus Z (cm³)	Radius of Gyration about yy axis	Weight
mm	mm	mm	mm	lxx	Zxx	Ry (cm) A/t	kg/m
130 x 200	6	8	6	2229.5	223.0	3.03 25.	0 25.72
150 x 300	6	10	6	7407.6	493.8	3.47 30.	0 37.54
200 x 300	6	10	6	9510.9	634.1	4.85 30.	0 45.44
250 x 450	10	16	10	43774.0	1946.0	5.85 28.	1 97.80

Fabricated T Section



T Section Size B x A	Size of Fillet f	Thick	kness t ₂	Moment of Inertia (cm⁴)	Sec Mod Z∝ (Radius of Gyration about yy axis	Weight
mm	mm	mm	mm	l _{xx}	Max.	Min.	Ry (cm)	kg/m
75 x 100	8	8	8	134.87	42.75	19.70	1.46	11.06
100 x 120	10	10	8	258.08	78.00	29.69	2.11	15.64
150 x 150	10	10	10	637.24	154.65	58.57	3.12	23.70
200 x 250	12	12	10	2992.47	438.68	164.69	4.10	38.90

STAIGRID OPEN GRID FLOORING

Staigrid stainless steel grid is a lightweight, corrosion resistant open grid flooring, ideal for use where hygiene, low maintenance and assured long life are required.

The combination of durability and high strength means Staigrid is a very cost-effective alternative to galvanised steel and aluminium grid floors. It is available in mill finish, pickled and passivated or electropolished finish.

Stainless Steel Staigrid open grid flooring is available in either grade 1.4301 (304) or 1.4401 (316) and manufactured in standard sized panels of 1000mm max span x 497mm max width for ease of site handling. Panels can be produced to customers' specific requirements within these dimensions using Ancon universal tooling.

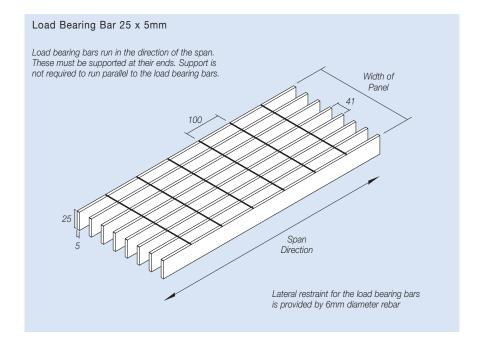
Each panel consists of 25mm x 5mm bearer bars at 41mm centres and 6mm rebar restraints at 100mm centres.

Staigrid panels are supplied fully bound and full mill certification is available if required.

When ordering please specify:

- 1. Grade of stainless steel required
- 2. Span, width and quantity of panels





	25 x 5 bars Uniformly Dist		25 x 5 bars Load Concentrated		25 x 5 bars at 41 c/c Load Concentrated on 300mm Square	
Clear Span (mm)	Permissible Load (kN/m²)	Deflection (mm/kN/m²)	Permissible Load (kN)	Deflection (mm/kN)	Permissible Load (kN)	Deflection (mm/kN)
300	163.731	0.003	4.028	0.128	14.097	0.039
350	120.292	0.006	3.295	0.210	10.573	0.070
400	92.099	0.010	2.788	0.320	8.458	0.110
450	72.769	0.017	2.417	0.461	7.049	0.170
500	58.943	0.026	2.132	0.639	6.042	0.242
550	48.713	0.038	1.908	0.857	5.286	0.331
600	40.933	0.053	1.726	1.118	4.699	0.440
650	34.878	0.073	1.576	1.428	4.229	0.569
700	30.073	0.098	1.450	1.790	3.845	0.720
750	26.197	0.130	1.343	2.207	3.524	0.895
800	23.025	0.168	1.250	2.685	3.253	1.096
850	20.396	0.214	1.169	3.227	3.021	1.324
900	18.192	0.269	1.098	3.836	2.819	1.581
950	16.328	0.334	1.036	4.518	2.643	1.870
1000	14.736	0.410	0.980	5.276	2.488	2.191

Note: All loads listed are limited to: Bending Stress \leq 145N/mm², Shear Stress \leq 96.67N/mm², Deflection \leq Span/100





Ancon Building Products

President Way, President Park Sheffield S4 7UR United Kingdom Tel: +44 (0) 114 275 5224

Tel: +44 (0) 114 275 5224
Fax: +44 (0) 114 276 8543
Email: info@ancon.co.uk
Visit: www.ancon.co.uk
Follow on Twitter: @AnconUK

Ancon (Middle East) FZE

PO Box 17225 Jebel Ali Dubai United Arab Emirates Tel: +971 (0) 4 883 43

Tel: +971 (0) 4 883 4346 Fax: +971 (0) 4 883 4347 Email: info@ancon.ae Visit: www.ancon.ae

Ancon Building Products

114 Kurrajong Āvenue Mount Druitt Sydney NSW 2770 Australia

Tel: +61 (0) 2 8808 1111 Fax: +61 (0) 2 9675 3390 Email: info@ancon.com.au Visit: www.ancon.com.au



3216 Ried bei Kerzers Switzerland

Tel: +41 (0) 31 750 3030 Fax: +41 (0) 31 750 3033 Email: info@ancon.ch Visit: www.ancon.ch

Ancon Building Products GesmbH

Gerspergasse 9/3 Top 1 A-1210 Vienna

Austria

Tel: +43 (0) 1 259 58 62-0 Fax: +43 (0) 1 259 58 62-40

Email: info@ancon.at Visit: www.ancon.at

Ancon GmbH

Bartholomäusstrasse 26 90489 Nuremberg Germany

Tel: +49 (0) 911 955 1234 0 Fax: +49 (0) 911 955 1234 9 Email: info@anconbp.de Visit: www.anconbp.de

These products are available from:

The construction applications and details provided in this literature are indicative only. In every case, project working details should be entrusted to appropriately qualified and experienced persons.

Whilst every care has been exercised in the preparation of this document to ensure that any advice, recommendations or information is accurate, no liability or responsibility of any kind is accepted in respect of Ancon Building Products.

With a policy of continuous product development Ancon Building Products reserves the right to modify product design and specification without due notice.

© Ancon Building Products 2012



ISO 9001: 2008



ISO 14001: 2004



OHSAS 18001: 2007